



Required Alberta Education Assurance Measures - Overall Summary

School: 6005 Centre for Academic and Personal Excellence

			CAPE		Alberta			Measure Evaluation		
Assurance Domain	Measure	Current Result	Prev Year Result	Prev 3 Year Average	Current Result	Prev Year Result	Prev 3 Year Average	Achievement	Improvement	Overall
	Student Learning Engagement	83.5	87.4	85.7	83.7	84.4	84.8	n/a	Maintained	n/a
	Citizenship	80.8	85.8	85.7	79.4	80.3	80.9	High	Declined	Acceptable
	3-year High School Completion	n/a	n/a	n/a	80.4	80.7	82.4	n/a	n/a	n/a
	5-year High School Completion	n/a	n/a	n/a	88.1	88.6	87.3	n/a	n/a	n/a
Student Growth and	PAT6: Acceptable	85.4	67.6	67.6	68.5	66.2	66.2	Very High	Improved	Excellent
Achievement	PAT6: Excellence	46.3	2.9	2.9	19.8	18.0	18.0	Very High	Improved Significantly	Excellent
	PAT9: Acceptable	87.9	76.7	76.7	62.5	62.6	62.6	Very High	Improved	Excellent
	PAT9: Excellence	26.7	18.6	18.6	15.4	15.5	15.5	Very High	Maintained	Excellent
	Diploma: Acceptable	n/a	n/a	n/a	81.5	80.3	80.3	n/a	n/a	n/a
	Diploma: Excellence	n/a	n/a	n/a	22.6	21.2	21.2	n/a	n/a	n/a
Teaching & Leading	Education Quality	89.9	91.3	91.5	87.6	88.1	88.6	Very High	Maintained	Excellent
Learning Supports	Welcoming, Caring, Respectful and Safe Learning Environments (WCRSLE)	83.8	86.5	87.8	84.0	84.7	85.4	n/a	Declined	n/a
	Access to Supports and Services	75.7	84.4	83.6	79.9	80.6	81.1	n/a	Declined	n/a
Governance	Parental Involvement	95.8	87.3	86.0	79.5	79.1	78.9	Very High	Improved	Excellent

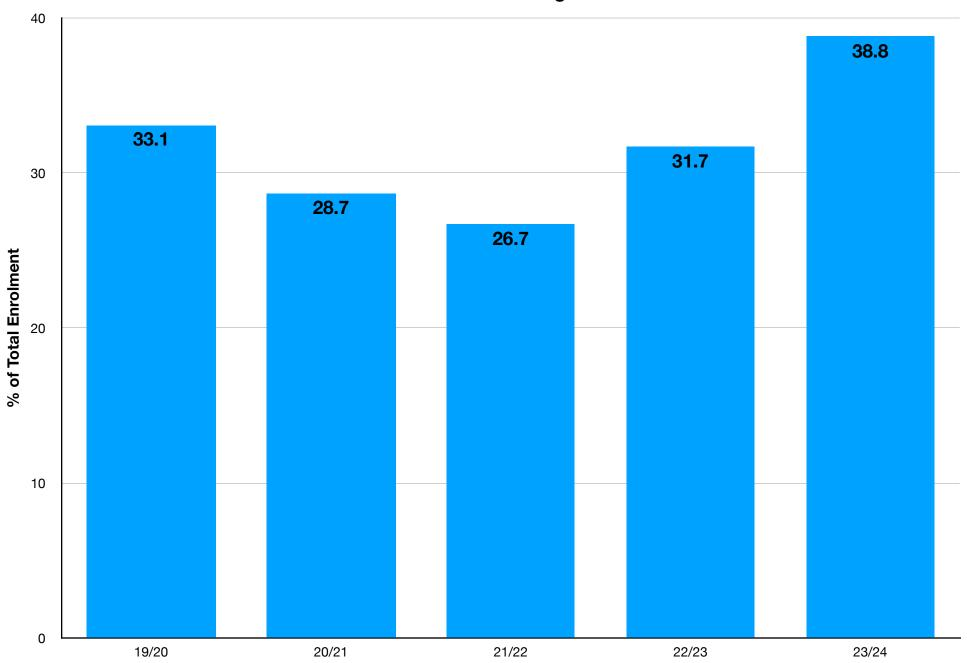
Notes:

- 1. Data values have been suppressed where the number of respondents/students is fewer than 6. Suppression is marked with an asterisk (*).
- 2. Caution should be used when interpreting high school completion rate results over time, as participation in the 2019/20 to 2021/22 Diploma Exams was impacted by the COVID-19 pandemic. In the absence of Diploma Exams, achievement level of diploma courses were determined solely by school-awarded marks.
- 3. Aggregated Grade 6 Provincial Achievement Test (PAT) results are based upon a weighted average of percent meeting standards (Acceptable, Excellence). The weights are the number of students enrolled in each Grade 6 course. Courses included: Social Studies (Grade 6).
- Aggregated Grade 9 PAT results are based upon a weighted average of percent meeting standards (Acceptable, Excellence). The weights are the number of students enrolled in each Grade 9 course. Courses included: English Language Arts (Grades 9, 9 KAE), Français (9e année), French Language Arts (9e année), Mathematics (Grades 9, 9 KAE), Social Studies (Grades 9, 9 KAE).
- 5. Participation in the PATs and Diploma Exams was impacted by the COVID-19 pandemic from 2019/20 to 2021/22. School years 2019/20, 2020/21 and 2021/22 are not included in the rolling 3-year average. Caution should be used when interpreting trends over time.
- 6. Participation in the PATs and Diploma Exams was impacted by the fires in 2022/23. Caution should be used when interpreting trends over time for the province and those school authorities affected by these events.
- 7. Beginning in 2022/23, results for the Grade 6 Provincial Achievement Tests do not include students participating in subjects where the tests were not administered due to new curriculum being piloted or optionally implemented.
- 8. Security breaches occurred over the last few days of the 2021/22 PAT administration window. Students most likely impacted by these security breaches have been excluded from the provincial cohort. All students have been included in school and school authority reporting. Caution should be used when interpreting these results.
- Aggregated Diploma results are a weighted average of percent meeting standards (Acceptable, Excellence) on Diploma Examinations. The weights are the number of students writing the Diploma Exam for each course. Courses included: English Language Arts 30-1, English Language Arts 30-2, French Language Arts 30-1, Mathematics 30-1, Mathematics 30-2, Chemistry 30, Physics 30, Biology 30, Science 30, Social Studies 30-1, Social Studies 30-2.

	Demographics (as of September 30, 2023)								
	2018-2019	2019-2020	2020-2021	2021-2022	2023-2024				
	2.4 FTE administrators	2.5 FTE administrators	2.6 FTE administrators	3.0 FTE administrators	2.75 FTE administrators				
	16.9 FTE teaching staff	16.0 FTE teaching staff	18.8 FTE teaching staff	18.5 FTE teaching staff	17.7 FTE teaching staff				
Staff	10.0 FTE educational assistants	10.0 FTE educational assistants	11.8 FTE educational assistants	10.5 FTE educational assistants	10.0 FTE educational assistants				
	0.25 FTE literacy support teacher 1.0 FTE literacy support educational assistant	0.5 FTE literacy support teacher 1.0 FTE literacy support educational assistant	0.6 FTE literacy support teacher 1.0 FTE literacy support educational assistant	0.5 FTE literacy support teacher 1.0 FTE literacy support educational assistant	0.55 full-time literacy & numeracy 1.0 FTE literacy support educational assistant				
Enrolment	252 or 236.5 FTE	268 or 253FTE	296 or 280 FTE	287 or 275.5 FTE	278 or 254 FTE				
New to CAPE	32% (79)	18% (49)	22% (49)	15% (44)	21% (58)				
Student-Teacher Ratio	14.71:1	16.75:1	15.7:1	15.5:1	15.2:1				
With EAs	9:1	9.9:1	9.4:1	9.6:1	9.5:1				
Codes	12% mild/moderate	8.6% mild/moderate	11% mild/moderate	14% mild/moderate	14.7% mild/moderate				
	3% gifted/talented	2.2% gifted/talented	2.4% gifted/talented	3.1% gifted/talented	4.7% gifted/talented				
	0.4% gifted/disabled	0.4% gifted/ severe disability	0.3% gifted/severe disability	0.3% gifted/severe disability	0.0% gifted/severe disability				
	3.2% severe disability	2.6% severe disability	2.0% severe disability	1.7% severe disability	0.36% severe disability				
Overall	15% mild/moderate & severe	10% mild/moderate & severe	11% mild/moderate & severe	15.7% mild/moderate & severe	15.0% mild/moderate & severe				
	3.5% gifted & gifted/disabled	3% gifted & gifted/disabled	3% gifted & gifted/disabled	3.4% gifted & gifted/disabled	5.4% gifted & gifted/disabled				
Coded & Not Coded but Receive Supports	99%	62.2%	70%	94%	94%				
ESL Services	14%	54%	10%	12.9%	K-12.5% 1-9- 19.1%				

100% of the population on data-driven IPPs developed, monitored and revised collaboratively 100% are in the AR Reading and AR Math Programs.

Coded Students as a Percentage of Total Enrolment



Referrals/Codes Percentages 2023-2024

Academic Year	Health Referrals (%)	Mild/Moderate Codes (%)	Severe Disability Codes (%)	Gifted Codes (%)	Gifted/Disabled Codes (%)	Psycho-educational/E ducational/Behaviour al Assessment Referrals
2001.02	16.4	15.2	0.7	2.0	0.7	(%)
2001-02	16.4	15.3	0.7	2.9	0.7	N/A
2002-03	16.3	14.7	1.28	3.2	0.64	N/A
2003-04	20.4	20.1	1.25	8.2	6.9	21%
2004-05	17.3	13.7	2.7	11.6	5.5	14%
2005-06	15.75	11.4	0.81	8.13	5.69	19%
2006-07	13.03	10.87	1.45	9.42	8.70	7%
2007-08	16.6	11.4	2.1	9.0	5.5	16%
2008-09	24.6	13.4	4.2	7.0	7.8	25%
2009-10	34.2	14.4	5.4	6.3	8.1	18%
2010-11	26.7	12.3	2.0	6.8	4.1	16%
2011-12	22.8	16.8	2.2	6.5	4.3	27%
2012-13	10.6	13.8	2.3	5.5	3.6	18.7%
2013-14	25.7	19.2	1.4	4.2	4.2	32.2
2014-15	25.7	18.3	2.8	3.7	3.2	33.0
2015-16	31.3	22	2.3	6.1	2.3	23.8
2016-2017	39.7	21	1.8	5.0	0.9	23.3
2017-2018	38	17.5	2	4	0.5	43.5
2018-2019	23.8	13.6	2.4	3.4	0.5	23
2019-2020	30	13	3.2	3	0.4	39
2020-2021	18	11	3	3	0.4	26
2021-2022	18	14	2	3	0.7	25
2022-2023	20	13	2	4	0.7	23
2023-2024	28	14.7	0.36	4.7	0.7	34

	Personalized Education 2023-2024						
Grade	Total # in Grade	Total # with Supports	Descriptions				
K x 1.5	24	21	EAL supports, Early literacy support, Numeracy support, social support, Code 30 (speech), Literacy enrichment, Numeracy enrichment, Referred to Audiology				
1 x 1.5	26	21	EAL supports, Literacy support, Numeracy support, OT support, Small group targeted literacy intervention, Code 57 (mild/moderate speech), Literacy enrichment, Numeracy enrichment				
2 x 2	29	23	EAL supports, Literacy support, Numeracy support, Small group targeted literacy intervention, Behavioral support plan, social/behavioural supports, ADHD strategies, Psycho-educational assessments, Occupational Therapy support, Referral for FASD assessment, Code 57 (speech), Literacy enrichment, Numeracy enrichment				
3 x 2	21	15	EAL supports, Mental health supports, social/behavioural support, Small group targeted literacy intervention, ADHD strategies, Psycho-educational assessments, Code 58 (physical or medical disability), Code 59 (multiple disability), Code 80 (gifted & talented), Code 80/58 (gifted & talented/physical or medical disability), Occupational Therapy support, Enriched literacy, Enriched numeracy, Assessment for giftedness				
4	29	29	EAL supports, Literacy support, Numeracy support, Small group targeted literacy intervention, Mental health support, OT support, Social/behavioural support, ADHD strategies, Psycho-educational assessments, Code 57 (language delay/speech sounds), Code 58 (physical or medical disability), Code 54 (Learning Disability), Code 80 (gifted & talented), Referral for FASD assessment, Literacy enrichment, Numeracy enrichment, General enrichment, Assessed for giftedness				
5	28	27	EAL supports, Literacy support, Numeracy support, Small group targeted literacy intervention, Social/behavioural support, Mental health support, ADHD strategies, Generalized Anxiety Disorder, Assessed for giftedness, Psychoeducational assessments, Code 51 (mild intellectual disability), Code 54 (learning disability), Code 58 (physical or medical disability), Code 80 (gifted & talented), Code 80/58 (gifted & talented & physical or medical disability), Literacy enrichment, Numeracy enrichment, General enrichment, adapted programming				
6	31	31	EAL support, Literacy support, Numeracy support, Small group targeted literacy intervention, Mental health supports, Social/behavioural supports, ADHD strategies, Generalized Anxiety Disorder, Assessed for giftedness, Psychoeducational assessments, Code 54 (learning disability), Code 58 (physical or medical disability), Code 80 (gifted & talented), Literacy enrichment, Numeracy enrichment, General enrichment				
7	39	37	EAL supports, Literacy support, Numeracy support, Small group targeted literacy intervention, Adapted programming, Assessed for giftedness, Code 57 (language/speech sounds), ADHD supports, Mental health support, Small group targeted literacy support, Code 53 (emotional/behavioural disability), Code 54 (Learning disabilities – reading, writing, math), Code 58: (Physical or medical disability), Code 59 (multiple disability), Code 80 (Gifted and talented), Enriched literacy, Enriched numeracy, General enrichment,				
8	18	15	EAL supports, Literacy support, Numeracy support, Targeted small-group literacy interventions, Children's Services involvement, ADHD Inattentive Type, Generalized Anxiety Disorder, Code 54 (learning disability), Code 58: (Physical or medical disability), Code 42 (Severe emotional/behavioural disability), Enriched literacy, Enriched numeracy, General enrichment				
9	27	22	EAL supports, Literacy supports, Numeracy supports, Mental health support, Social anxiety, Generalized Anxiety Disorder with Panic Attacks, School Anxiety, Generalized Anxiety Disorder, ADHD – inattentive type with generalized anxiety, Code 54 (learning disability), Code 58 (physical or medical disability), Code 80 (Gifted and talented), Enriched literacy, Enriched numeracy, General enrichment				

Personalized Education 2022-2023

Grade	Total # in Grade	Total # with Supports	Description of Needs within the Class
K	23	16	EAL supports, Early literacy support, Numeracy support, Children's Services involvement, Mental health support, Code 30 (speech), Code 47 (severe speech), Literacy enrichment, Numeracy enrichment.
1	32	29	EAL supports, Literacy support, Numeracy support, OT support, referral for FASD assessment, Code 57 (mild/moderate speech), Literacy enrichment, Numeracy enrichment.
2	30	29	EAL supports, Literacy support, Numeracy support, Small group targeted literacy intervention, Behavioral support plan, Mental health supports, Code 58 (medical or physical disability), Code 57 (speech), Literacy enrichment, Numeracy enrichment.
3	30	31	EAL support, Literacy support, Numeracy support, Small group targeted literacy intervention, Small group targeted numeracy intervention, Mental health supports, ADHD, behavioural support, Children's Services Involvement, Referral for FASD assessment, Audiology referral, Strategies to support executive function and auditory memory, Some one-one support, Code 57 (expressive/receptive language), Code 58 (physical or medical disability), Code 80 (gifted & talented), Enriched literacy, Enriched numeracy, Assessment for giftedness.
4	27	26	ESL supports, Literacy support, Numeracy support, Small group targeted literacy intervention, Targeted small group numeracy intervention, Mental health support, OT support, Code 51 (mild intellectual disability) Code 57 (language delay/speech sounds), Code 58 (physical or medical disability), Code 54 (Learning Disability), Code 80 (gifted & talented), Code 80/58 (gifted & talented & physical or medical disability), Literacy enrichment, Numeracy enrichment, General enrichment, Assessed for giftedness.
5	30	28	EAL supports, Literacy support, Numeracy support, Small group targeted literacy intervention, Small group targeted numeracy intervention, Behavioural support, Mental health support, OT support, Code 54 (learning disability), Code 57 (language), Code 58 (physical or medical disability), Code 80 (gifted & talented), Literacy enrichment, Numeracy enrichment, General enrichment.
6	35	35	EAL support, Literacy support, Numeracy support, Small group targeted literacy intervention, Small group targeted numeracy intervention, Generally adapted programming, Sensory/OT support, Mental health supports, PT support, ADHD strategies, Generalized Anxiety Disorder, Children's Services involvement, Assessed for giftedness, Psycho-educational assessments, Code 53 (emotional/behavioural disability), Code 57 (expressive/receptive language), Code 58 (physical or medical disability), Code 46: (vision impaired), Vision impaired teacher consultation, some one-one support, Code 80 (gifted & talented), Literacy enrichment, Numeracy enrichment, General enrichment.
7	22	21	EAL supports, Literacy support, Numeracy support, Small group targeted literacy intervention, Small group targeted numeracy intervention, Adapted programming, Assessed for giftedness, Assessed for FASD, Mild/mixed hearing loss, PT support, OT support, Speech Therapy (language/speech sounds), Support from FASD Clinic, ADHD supports, Mental health support, Code 54 (Learning disabilities – reading, writing, math), Code 58: (Physical or medical disability), Code 80 (Gifted and talented), Code 42 (Severe emotion/behavioural disability), Enriched literacy, Enriched numeracy, General enrichment.
8	28	28	EAL supports, Literacy support, Numeracy support, Mental health supports, Targeted small-group literacy interventions, Children's Services involvement, ADHD Inattentive Type, Generalized Anxiety Disorder with Panic Attacks, School Anxiety, Generalized Anxiety Disorder, Code 54 (Learning disabilities – reading, math, writing), Code 57 (speech sounds), Code 58: (Physical or medical disability), Code 80 (Gifted & talented), Enriched literacy, Enriched numeracy, General enrichment.
9	26	24	EAL supports, Literacy supports, Numeracy supports, Mental health support, Small group targeted literacy intervention, PT supports, One-on-One support, Child Services Involvement, Referral to a psychiatrist for assessment, Social anxiety, Generalized Anxiety Disorder, Speech/language support, ADHD – inattentive type with generalized anxiety, Code 58 (physical or medical disability), Code 80 (Gifted and talented), Code 44: (Severe medical or physical disability), Code 43: Hearing Impaired/Vision impaired, Vision Impaired Teacher, Deaf & Hard of Hearing Teacher, Enriched literacy, Enriched numeracy, General enrichment.

K	23	13.9%	Mild/Moderate/Funded ESL/Severe	
		48%	Additional Supports	
1-9	260	28.5%	Mild/Moderate/Gifted/Funded ESL/Severe	
		68%	Additional Supports	
K-9	268	100%	AR Reading Program /AR Math Program / IPP	
K-9	283	94%	Coded or requiring extra supports	

Personalized Education 2021-2022

Grade	Total # in Grade	Total # with Supports	Description of Needs within the Class
K	30	21	ESL, early literacy support, numeracy support, literacy enrichment, numeracy enrichment, speech & language,
1	34	25	Speech and Language, targeted small group literacy intervention, literacy support, ESL support, literacy enrichment, numeracy enrichment, behavioural support, Autism Spectrum Disorder, mental health support
2	29	28	Literacy enrichment, numeracy enrichment, targeted literacy intervention, targeted numeracy intervention, Children's Services, Autism Spectrum Disorder, speech and language services, auditory memory and executive functioning issues, behavioural/executive functioning support,
3	29	29	Gifted & Talented, literacy enrichment, numeracy enrichment, speech & language, Autism Spectrum, ESL, targeted literacy intervention, targeted numeracy intervention, mental health support, literacy support
4	33	30	Learning disability (reading & writing), literacy support, numeracy support, targeted literacy intervention, numeracy support, Multiple Disability: Learning Disorder, ADHD, ODD, Social Pragmatic Communication Disorder, Speech & Language Services, targeted numeracy intervention, literacy enrichment, gifted and talented, mental health support, literacy enrichment, numeracy enrichment, general enrichment, Learning disability – reading, speech, OT, ESL, Children's Services involvement
5	37	35	Vision, Gifted & Talented, low vision strategies/equipment, generalized anxiety, test anxiety, literacy enrichment, numeracy enrichment, general enrichment, Mental Health support, ESL, sensory/OT support, ADHD, possible learning disability (reading), numeracy support, targeted numeracy interventions, Autism Spectrum Disorder, literacy support, Anxiety diagnosis and strategies, Children's Services involvement
6	22	22	General enrichment, mental health support, literacy enrichment, numeracy enrichment, Learning Disability (reading & writing), literacy support, numeracy support, targeted literacy intervention, targeted numeracy intervention, Learning disability (reading), adapted programming, Learning Disability (reading/math), Speech/PT/OT strategies, Speech Therapy (language), OT strategies, FAS, Mental health supports, one-one support, ESL, Mild/Mixed Hearing loss, ADHD - inattentive,
7	28	28	Learning Disability (reading, spelling, math), literacy support, numeracy support, Learning Disability (Math), ESL, Learning Disability (reading, writing, math), targeted literacy intervention, Social Communication Disorder, ADHD Inattentive Type, mental health supports, numeracy enrichment, Children & Family Services involvement, school anxiety, literacy enrichment, Generalized anxiety with panic attacks
8	31	30	Gifted, general enrichment, mental health support, literacy enrichment, numeracy enrichment, Hearing Impaired/Vision impaired, VI Teacher, DHH Teacher, anxiety, speech/language services, some one-one support, literacy support, numeracy support, Autism Spectrum Disorder, some one-one aide support, ESL, possible Learning Disability, Medical Social Anxiety, ADHD Inattentive Type, Sleep Maintenance Insomnia, Child & Family Services involvement, severe behaviour, individual programming
9	19	17	Autism Spectrum, one-one support, mental health support, literacy support, numeracy support, numeracy enrichment, literacy enrichment, general enrichment, Learning Disability (Reading & Writing), ESL, OT

K	30	17%	Mild/Moderate/Funded ESL	
		53%	Additional Supports	
1-9	240	26%	Mild/Moderate/Gifted/Funded ESL / Severe	
		37%	Additional Supports	
K-9	268	100%	AR Reading Program /AR Math Program /IPP	
K-9	268	90%	Coded or requiring extra supports	

Personalized Education 2020-2021

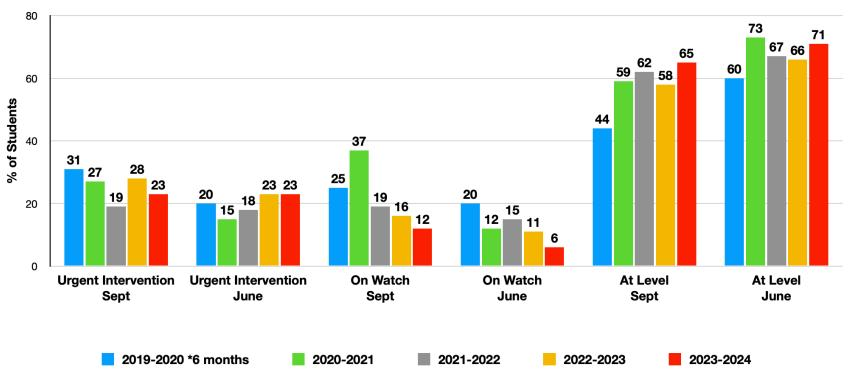
Grade	Total # in Grade	Total # with Supports	Description of Needs within the Class
K	30	10	ESL, early literacy support, numeracy support, literacy enrichment, numeracy enrichment, speech & language, Autism Spectrum Disorder
1	35	24	Literacy support, numeracy support, small group targeted literacy support, ESL, literacy enrichment, numeracy enrichment, speech & language, Children's Services involvement, Mental Health support, numeracy enrichment, Autism Spectrum Disorder
2	24	12	Learning disability (Reading, Writing, & Math), speech and language services, ESL support, mental health support
3	31	15	ESL, literacy support, numeracy support, enriched literacy, enriched numeracy, speech & language, (Learning Disability: Reading & Writing), targeted small group literacy intervention, Multiple Disability: Learning Disorder, ADHD, ODD, Social Pragmatic Communication Disorder), individual targeted literacy intervention, literacy enrichment, numeracy enrichment, Children's Services involvement
4	40	24	ESL, general enrichment, literacy support, small group targeted literacy support, OT, Speech & Language, mental health support, vision/low vision strategies/equipment, Autism Spectrum Disorder, Children's Services involvement, ADHD, Anxiety diagnosis and strategies, modified programming in all areas expressive/receptive language disorder, attendance concerns, sensory/OT support, literacy enrichment
5	15	9	literacy support, Learning Disability (reading & writing), literacy support individual targeted literacy intervention, adapted programming, Speech/OT/OTT supports, Speech Therapy (language), ESL supports, ADHD strategies, Mild/Mixed Hearing loss, numeracy support
6	17	10	ESL, numeracy support, literacy support, small group targeted intervention, Learning Disability (reading, spelling, math), Learning Disability (Math), Social Communication Disorder, ADHD (Inattentive Type), literacy support, individual targeted literacy intervention, mental health supports, school anxiety, generalized anxiety with panic attacks
7	18	12	Autism Spectrum, literacy support, numeracy support, severe behaviour (one-on-one support), ESL, Hearing Impaired/Vision impaired, VI Teacher, DHH Teacher, anxiety, speech/language support, mental health support, some one-one support, small group targeted literacy intervention
8	19	16	General enrichment, enriched numeracy, ESL, Gifted & Talented/ADHD, Depression, General enrichment, mental health support, general enrichment, Autism Spectrum (one-on-one support), Learning Disability (Reading & Writing), literacy support, OT support, numeracy support
9	16	11	Gifted/Talented, general enrichment, ESL, Learning Disability (Processing Speed, general enrichment, Anxiety), Learning Disability based on processing (especially in the area of working memory), Severe Behaviour, (one-one support), anxiety

K	30	13%	Mild/Moderate/Funded ESL	
		20%	Additional Supports	
1-9	240	30.5%	Mild/Moderate/Gifted/Funded ESL/Severe	
		35.4%	Additional Supports	
K-9	268	100%	AR Reading Program /AR Math Program / IPP	
K-9	268	62.2%	Coded or requiring extra supports	

Personalized Education 2019-2020

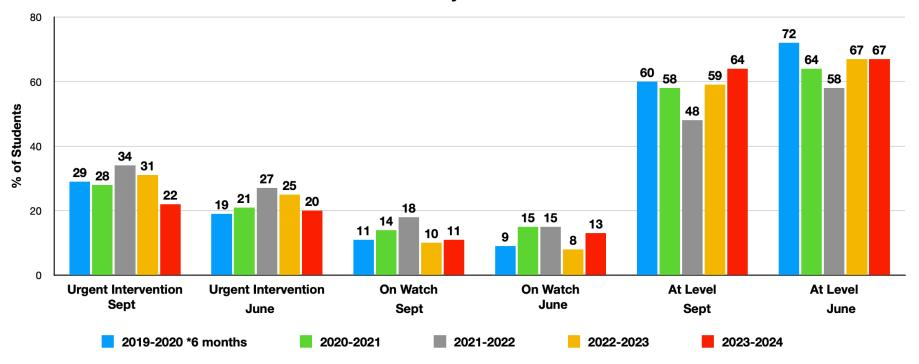
Grade	Total # in Grade	Total # with Supports	Description of Needs within the Class				
K	31	27	ESL, early literacy support, numeracy support, 0 involvement, mental health support, Code 47, Sn	Code 30 (speech), OT Support, PT support, literacy enrichment, numeracy enrichment, Children's Services nall group targeted literacy support.			
1	23	22	Literacy support, numeracy support, literacy sup enrichment, numeracy enrichment, PT support.	Literacy support, numeracy support, literacy support, small group targeted literacy support, mental health support, Code 57, OT support, ESL, literacy support, numeracy enrichment, numeracy enrichment, PT support.			
2	34	32	ESL small group targeted literacy support, OT su expressive language delay.	apport, literacy support, numeracy support, Code 58, Code 57 (speech), literacy enrichment, Sever receptive/			
3	35	32	ESL, literacy support, numeracy support, small g PT support, Code 57 (expressive/receptive langu- teacher, some one-one support.	group targeted literacy support, Code 57: Speech sounds, literacy support, OT support, mental health supports, age), Code 44, some one-one support, enriched literacy, enriched numeracy, Code 46: Vision Impaired, VI			
4	17	17		ned numeracy, Code 80, mild/mixed hearing loss, small group targeted literacy support, Code 58: PT/OT/Speech ech/Physical Therapy, Learning Disability, mental health support, exempt from 2 nd language			
5	24	23		umeracy, enriched literacy, Funded, mental health supports, Code 57 (speech sounds), Code 58: Social pe, generalized anxiety with panic attacks, ADHD, inattentive with anxiety.			
6	33	33	group targeted literacy support, Code 44: Autism	General enrichment, enriched literacy, enriched numeracy, OT support, mental health support, Code 80, ESL, numeracy support, mental health support, small group targeted literacy support, Code 44: Autism Spectrum Disorder, physical therapy, One-on-One support, Code 43: Hearing Impaired/Vision impaired, VI Teacher, DHH Teacher, anxiety, speech/language support, ADHD with generalized anxiety.			
7	19	18		Code 80: enriched numeracy, enriched literacy, general enrichment, ESL, Hearing impairment, Code 44: Autism Spectrum, literacy support, our support, counselling support, small group targeted literacy support.			
8	22	20	processing, especially in the area of working mer support, ESL, Generalized Anxiety Disorder, AD phonetic knowledge, word recognition, and com-	numeracy, Code 80: Gifted & Talented, Learning Disability – Processing Speed, Learning Disability based on mory, Learning Disability based on processing - primarily working memory, small group targeted literacy DD Specific Learning Disability with impairment in Reading – moderate to severe in the areas of decoding, prehension, mental health support, anxiety, Code 42 Severe Emotional/behaviour: ADHD/ODD, Learning e one-one EA support, Code 53: ADHD-combined type, significant sensory issues (very sound sensitive), some			
9	13	13		, numeracy enrichment, general enrichment, Code 80/54: Gifted & Talented/Learning Disability - Processing ing/processing, Fine Motor Delays, Code 53: ODD/ADHD – Combined type, ESL, literacy support, Visual			
K		31	29%	Mild/Moderate/Funded ESL /Severe			
			58%	Additional Supports			
1-9		220	33.7%	Mild/Moderate/Gifted/Funded ESL / Severe			
			65%	Additional Supports			
K-9		251	100%	AR Reading Program / AR Math Program /IPP			
K-9		251	99%	Coded or requiring extra supports			

5-Year Literacy Classification Growth



	% Urgent Intervention Sept	% Urgent Intervention June	% On Watch Sept	% On Watch June	% At Level Sept	% At Level June
2019-2020 *6 months	31	20	25	20	44	60
2020-2021	27	15	37	12	59	73
2021-2022	19	18	19	15	62	67
2022-2023	28	23	16	11	58	66
2023-2024	23	23	12	6	65	71

5-Year Numeracy Classification Growth



		2019-2020 *6 months	2020-2021	2021-2022	2022-2023	2023-2024
Urgent Intervention	Sept	29	28	34	31	22
Urgent Intervention	June	19	21	27	25	20
On Watch	Sept	11	14	18	10	11
On Watch	June	9	15	15	8	13
At Level	Sept	60	58	48	59	64
At Level	June	72	64	58	67	67